


Llantwit Major Photographic Club

10th May 2022

Homework #7

Alison Deere



Chloe Monaghan



Natalie Rogers



Fiona Barnard




Kim Waite




Geoff Poole



Rae Richards Hughes



Graham Brain



Pamela Lewis



Richard Skinner



Kelley Howlett



Peter Dennis



James Wild



Critique #1

Les Loosemore























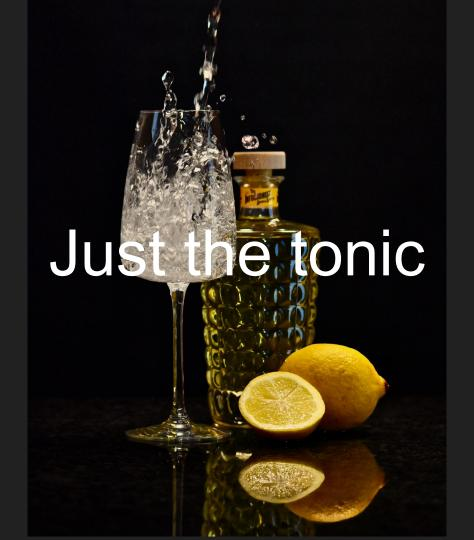




Museum of Berkshire Aviation




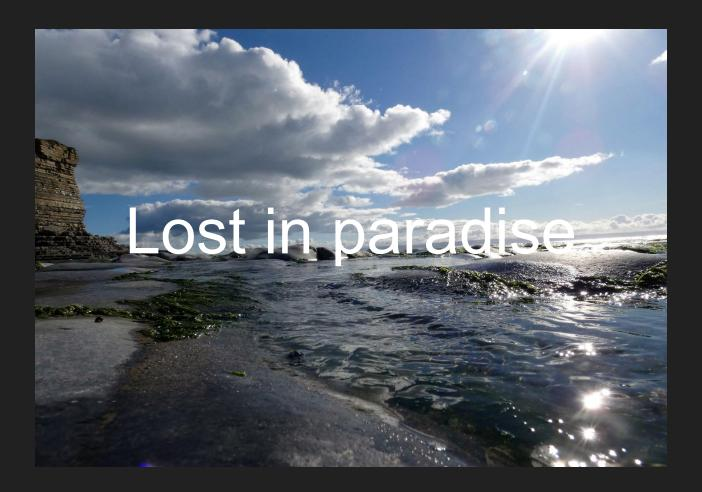

























North shore wave riders



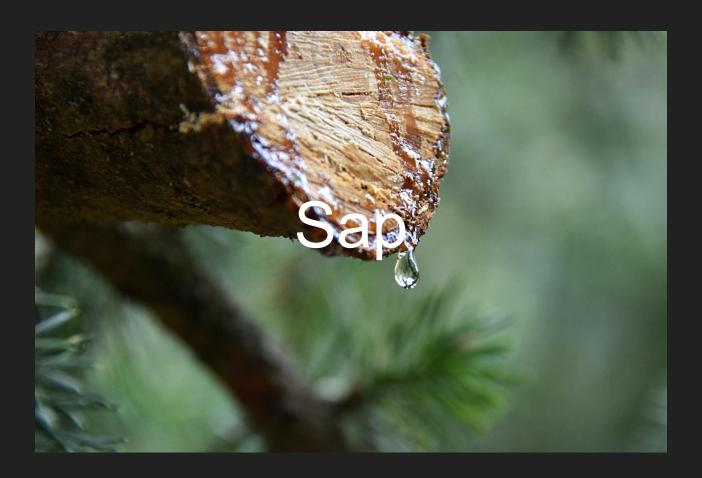

























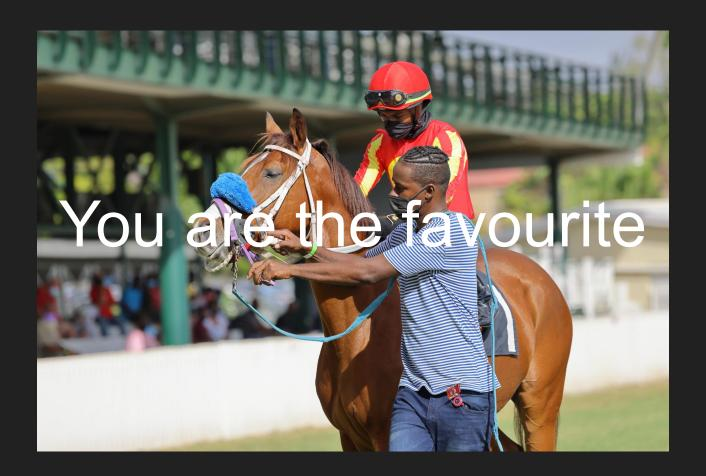














Break

iPhone presentation

Les Loosemore

Skills

HOW IT WORKS



Most cameras have a button with this symbol on it.



Other cameras have a dial that you turn to change exposure.

These values are measured in stops, which can be half or double the amount of light recorded by the camera. So, a photograph shot at +1 exposure compensation will have recorded twice as much light as a photograph shot at 0.



EXPOSURE COMPENSATION IN DIFFERENT CAMERA MODES

Low Key Photography

- Use a black background
- Try to avoid light hitting the background
- Keep your subject up front
- Keep your ISO as low as possible, maybe need a support/tripod
- Static objects are best to start with



Homework #7 - Low Key



Not on facebook? Email them to lmpc-email@googlegroups.com using #LMPC008 as the subject.

Post one image onto the Facebook group & tag it with #LMPC008

All entries by 5pm Sunday 22nd May please

Please take NEW images and don't just send out old images - this is about practicing skills



Club meeting #9

What to expect!

- The night sky Ed Cloutman
- Skill/hints/homework

